Data sheet

3VL5763-1DC36-0AA0

circuit breaker VL630N standard breaking capacity Icu=55kA, 415V AC 3-pole, line protection trip unit TM, LI In=630A, rated current IR=500...630A, overload protection, II=3250...6500A, short-circuit protection without auxiliary release without auxiliary/alarm switch

Model	
type of the driving mechanism motor drive	No
design of the overcurrent release	TM
General technical data	
number of poles	3
size of the circuit-breaker	3VL5
mechanical service life (operating cycles) typical	10 000
electrical endurance (operating cycles) typical	5 000
utilization category	A
performance class for circuit breaker	N
reference code according to DIN 40719 extended according to IEC 204-2 according to IEC 750	Q
operating frequency maximum	60 1/s
Voltage	
Rated operational voltage Ue max.	690 V
 insulation voltage rated value 	800 V
 insulation voltage (Ui) at AC rated value 	800 V
surge voltage resistance rated value	8 kV
operating voltage	
rated value maximum	690 V
 for main current circuit at AC at 50 Hz maximum 	690 V
 for main current circuit at AC at 60 Hz maximum 	690 V
Protection class	
protection class IP	IP20
protection function of the overcurrent release	LI
Main circuit	
operating frequency	
1 rated value	50 Hz
• 2 rated value	60 Hz
Auxiliary circuit	
number of CO contacts for auxiliary contacts	0
number of NC contacts for auxiliary contacts	0
number of NO contacts for auxiliary contacts	0
Suitability	
suitability for use	system protection
Adjustable parameters	
adjustable current response value current of the current- dependent overload release initial value	504 A
Product details	
product component	
• trip indicator	No
auxiliary switch	No
voltage trigger	No
undervoltage release	No
undervoltage release with leading contact	No
product extension optional motor drive	Yes
Product function	
product function	
of thermal overload trip unit of thermal overload trip unit	adjustable

grounding protection	No	
 for neutral conductors short-circuit and overload proof 	No	
 overload protection 	Yes	
Short circuit		
operating short-circuit current breaking capacity (lcs)		
 at 240 V rated value 	65 kA	
at 415 V rated value	55 kA	
 at 500 V rated value 	20 kA	
at 690 V rated value	10 kA	
maximum short-circuit current breaking capacity (Icu)		
 at 240 V rated value 	65 kA	
 at 415 V rated value 	55 kA	
 at 440 V rated value 	35 kA	
 at 480 V according to NEMA rated value 	25 kA	
• at 500 V rated value	25 kA	
 at 600 V according to NEMA rated value 	20 kA	
 at 690 V rated value 	20 kA	
Connections		
arrangement of electrical connectors for main current circuit	front side	
type of connectable conductor cross-sections for auxiliary contacts		
• solid	0.75 1.5 mm²	
finely stranded with core end processing	0,75 1.0 mm²	
type of electrical connection for main current circuit	screw-type terminals	
Mechanical Design		
height	279.5 mm	
width	190 mm	
depth	138.5 mm	
fastening method	fixed mounting	
Environmental conditions		
ambient temperature during operation		
• minimum	0 °C	
• maximum	70 °C	
ambient temperature during storage		
• minimum	-40 °C	
• maximum	80 °C	
General Product Approval		EMC

Miscellaneous

Confirmation



<u>TSE</u>





Declaration of Conformity

Test Certificates

Marine / Shipping





Special Test Certificate







Marine / Shipping









Miscellaneous

other

Confirmation

other Environment

Miscellaneous Environmental Con-

Further information

Siemens has decided to exit the Russian market (see here).

https://press.siemens.com/global/en/pressrelease/siemens-wind-down-russian-business

Siemens is working on the renewal of the current EAC certificates.

Please contact your local Siemens office on the status of validity of the EAC certification if you intend to import or offer to supply these products to an EAC relevant market (other than the sanctioned EAEU member states Russia or Belarus).

Information on the packaging

https://support.industry.siemens.com/cs/ww/en/view/109813875

Information- and Downloadcenter (Catalogs, Brochures,...)

http://www.siemens.com/lowvoltage/catalogs

Industry Mall (Online ordering system)

https://mall.industry.siemens.com/mall/en/en/Catalog/product?mlfb=3VL5763-1DC36-0AA0

Service&Support (Manuals, Certificates, Characteristics, FAQs,...)

https://support.industry.siemens.com/cs/ww/en/ps/3VL5763-1DC36-0AA0

Image database (product images, 2D dimension drawings, 3D models, device circuit diagrams, ...)

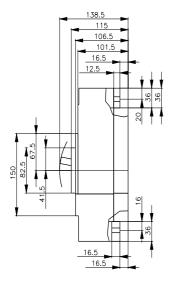
http://www.automation.siemens.com/bilddb/cax_en.aspx?mlfb=3VL5763-1DC36-0AA0

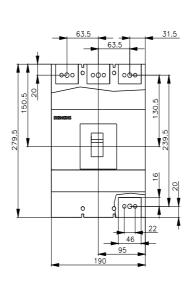
CAx-Online-Generator

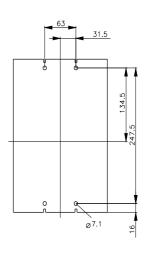
http://www.siemens.com/car

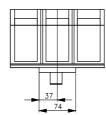
Tender specifications

http://www.siemens.com/specifications









last modified: 6/17/2023 🖸